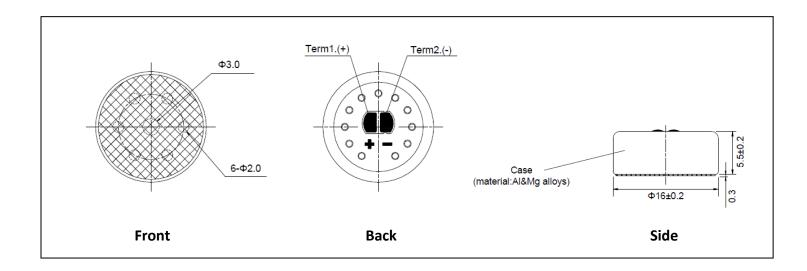


# Specification Part Number: TM141054



(Size: 16mm x 5.5mm)

**RoHS Compliant** 



Revision	Date	Comments
Α	February 28, 2023	Initial Release
1		

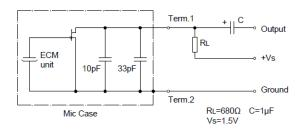
www.topshelfacoustics.com

## 1. ELECTRICAL SPECIFICATIONS

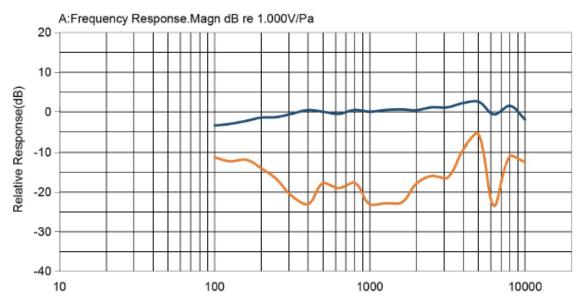
Standard Conditions		Basic Test Conditions	
Temperature	5 to 35°C	Temperature	20 ± 2°C
Humidity	45 to 85%	Humidity	63 to 67%
Air Pressure	86 to 106kPa	Air Pressure	86 to 106kPa

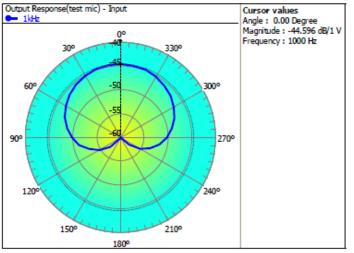
	Parameter	SPEC	Unit
	Directional Characteristic	Uni-directional	dB
	Sensitivity	-45±2	dB
	Impedance	680(Max)	Ω
S/	N Ratio (A weighted network)	68 (Тур)	dB
Maxir	num Input Sound Pressure Level	110 THD≤3%	dB
Standard Operating Voltage		1.5.0	Vdc
Operating Voltage Range		1.0~10.0	Vdc
Decrease Voltage Characteristics(Vs=2.0 to 1.5V dc)		-3(Max)	dB
Current Consumption		500(Max)	μA
Standard Test Circuit		See Fig. 1	—
Frequency Response Characteristic		See Fig. 2	—
Memo	Standard test condition	RL=680, Vs=1.5V dc (@f=1kHz, Pin=1Pa, 0dB=1V/pa, L=50cm)	

### 2. STANDARD TEST CIRCUIT



#### 3. TYPICAL FREQUENCY RESPONSE IN ANECHOIC CHAMBER





3

www.topshelfacoustics.com

#### 4. RELIABILITY

ltem		Test conditions	Evaluation standard	
1	Hi-Temp.Test	The microphone unit must be subjected to +85℃ for 100 hours and exposed to room temperature for 3 hours.		
2	Low-Temp.Test	The microphone unit must be subjected to -40℃ for 100 hours and exposed to room temperature for 3 hours.		
3	Humidity &Heat Test	The microphone unit must be subjected to +55℃, 85% RH-for 100 hours and exposed to room temp for 3 hours.		
4	Thermal Shock Test	The microphone unit must be subjected to following condition [+80 $^{\circ}$ C 0.5H $\rightarrow$ room temp 1H $\rightarrow$ -40 $^{\circ}$ C 0.5H $\rightarrow$ room temp 1H]at 10 cycles.		
5	Vibration Test	The microphone unit must be subjected to a procedure that it is vibrating for two hours from each of the three directions(x y z) with a frequency of 10-55Hz and a 1.52mm- high amplitude.	After any of the tests, the sensitivity of the microphone unit shall not change more than $\pm$ 3dB from initial value and shall keep its initial operation and appearance.	
6	Drop Test	The microphone unit must be subjected to a procedure that it is dropped on a slippery marble floor for 5 times from each axis for a total of 5 times from a 1.0-meter-height without packaging.		
7	Storage Temperature	-35℃~+60℃   R.H .less than 90%		
8	Operating Temperature	-35℃~+60℃   R.H. less than 90%		
9	ESD Protection	The test microphone must be discharged between each ESD exposure without ground(contact:±6KV,air:±8KV)		

#### NOTES:

All the soldering procedures upon microphones must be completed in a heat sink device. The temperature of the soldering iron must be limited to 360°C±20°C and the soldering time should not exceed 3 seconds.

Operators, the soldering fixture and the soldering iron must be statically grounded under each soldering process.

www.topshelfacoustics.com