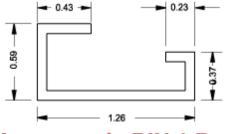


- Field installable.
- Includes a set of 3 plated rails.
- Available in 3 industry standard profiles DIN 1, DIN 3, and CENELEC.
- DIN rail mounting kit required for installation.
- Rails have an oblong slot on each end for ease of mounting.
- Zinc plated.

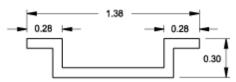
Accessories

• Eclipse DIN Rail Mounting Kit

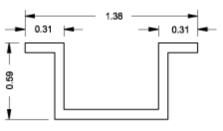




Asymmetric DIN 1 Pro



Symmetric DIN 3 Pro



CENELEC Pro

AsymmetricDIN 1 Profile	Symmetric DIN 3 Profile	Cenelec Profile	
Part No.	Part No.	Part No.	Length
2D1K12	2D2K12	2DCK12	9.75
2D1K16	2D2K16	2DCK16	13.75
2D1K20	2D2K20	2DCK20	17.75
2D1K24	2D2K24	2DCK24	21.75
2D1K30	2D2K30	2DCK30	27.75

© 2023. Hammond Manufacturing Ltd. All rights reserved.